ARTICLE

10

3

Compliance for single and multiple dose regimens of superactivated charcoal: A prospective study of patients in a clinical trial

FAHIM MOHAMED¹, M. ROSHINI SOORIYARACHCHI², LALITH SENARATHNA¹, SHIFA AZHAR³, M.H. REZVI SHERIFF¹, 5 NICK A. BUCKLEY^{1,4}, and MICHAEL EDDLESTON^{1,5}

¹South Asian Clinical Toxicology Research Collaboration, Department of Clinical Medicine, University of Colombo, Sri Lanka ²Department of Statistics, University of Colombo, Sri Lanka ³Polonnaruwa General Hospital, North Central Province, Sri Lanka

⁴Department of Clinical Pharmacology & Toxicology, Canberra Clinical School, ACT, Australia

⁵Centre for Tropical Medicine, Nuffield Department of Clinical Medicine, University of Oxford, England

Background. Although activated charcoal is widely used for the treatment of self-poisoning, its effectiveness is unknown. An important consideration is patient compliance since poor compliance will limit effectiveness. We aimed to describe compliance in a randomized controlled trial (RCT) performed in Sri Lanka, presuming that this would set the upper limits for compliance in routine clinical use.

- Method. 1,103 patients randomized to single or multiple (six doses q4h) 50 g doses of superactivated charcoal were prospectively 15 observed. Charcoal was given by study doctors who recorded the amount ingested and the amount of persuasion required for the patients to drink the charcoal. Results. 559 patients were randomized to receive one dose and 544 to receive six doses. Data was available for 1,071 (97%) patients. Eighty-eight were unable to complete their course; 98 required a NG tube, leaving 885 patients that received the first dose by mouth. The mean estimated amount of the prescribed dose of charcoal taken orally as a single or first dose was 83% (95%)
- 20 C.I. 82–84%). For patients receiving multiple doses, this amount fell over the next five doses to 66% (63–69%). While only 3.2% of patients refused the first dose, 12.3% refused the sixth. Relatively less persuasion was required for patients ingesting the first or single dose; 38% of patients required intense persuasion by the sixth dose. Conclusion. Compliance for a single dose of superactivated charcoal among trial patients was good. However, even in the ideal circumstances of a RCT, compliance decreased thereafter for patients taking more than one dose.

25 Introduction

30

35

2

Acute self-poisoning with pesticide, plant toxins, and medicines is common in Asia (1,2). Management is particularly difficult for pesticide and plant poisoning, and case fatality is often high (1). Standard therapy includes resuscitation, antidote administration, gastric decontamination, and supportive care including mechanical ventilation. However, the effectiveness of most interventions is unknown, including that of activated charcoal (3), which is administered as a suspension to poisoned patients in some Sri Lankan hospitals.

A recent RCT comparing single dose activated charcoal (SDAC) and multiple dose activated charcoal (twelves

Received; accepted

Address correspondence to Michael Eddleston, Dept. of Clinical Medicine, Faculty of Medicine, P.O. Box 271, 25 Kynsey Rd. Colombo-08, Sri Lanka. E-mail: eddlestonm@curcka.lk

MDAC) regimens in a Sri Lankan hospital reported that MDAC was highly effective in preventing deaths from yellow oleander (Thevetia peruviana) seed poisoning (4). Com-40 pliance with 12 doses of charcoal was not reported to be a problem in this trial. Before this RCT was completed, we initiated a RCT of no charcoal versus SDAC versus MDAC, using superactivated charcoal in unselected cases of acute self-poisoning in three Sri Lankan hospitals. Since some 45 patients have ingested oleander seeds, its findings should complement the study of de Silva and colleagues (4).

Delivery of activated charcoal to the stomach, and therefore effectiveness, is dependent on patient compliance since in most cases it is administered by mouth rather than naso- 50 gastric (NG) tube (3). There have been no studies of compliance in poisoned patients receiving either SDAC or MDAC (3,5). Its subjectively unpleasant nature appears to affect patient compliance. With this study, we aimed to describe compliance in the idealized situation of a RCT, 55 presuming that this would set the upper limits for compliance in routine clinical use.

Methods

RCT

A prospective study was established during 2002 in three hospitals in the North Central and North Western provinces

- of Sri Lanka. All patients with a history of self-poisoning 70 are seen on admission to the hospital and data recorded prospectively. An RCT of treatment with single and multiple (six doses q4h) 50g doses of superactivated charcoal (Carbomix, Norit, NL; 2000m²/g) in acute self-poisoning (ISRCTN02920054) has been nested in this cohort. Ethics 75
- review committee approval for the RCT was obtained from Oxfordshire Clinical Research Ethics Committee and the Faculty of Medicine Ethics Committee, Colombo University, Sri Lanka.
- 80 The random allocation sequence was generated by computer and incorporated into a Microsoft Access© program written for randomization. Randomization was performed using the method of stratification according to the following: toxin stated to have been ingested; reported time between poisoning and recruitment (<1hr; 1–4hrs; >4hrs; unknown); 85
- and status on admission (asymptomatic, symptomatic with GCS 15/15, and symptomatic with GCS <15/15). Blocks sizes varied randomly between 6, 8, and 10. The allocation sequence was generated by the study statistician and programmer, who had no role in patient recruitment, treatment, 90 or assessment.

The study was not blinded because clinical experience indicated that it was difficult to conceal whether a patient had received even a single dose of charcoal from a reviewing doctor.

Compliance study

95

From October 29, 2002 in Polonnaruwa until October 16, 2004 and from November 23, 2002 until January 31, 2003 in Kurunegala, study doctors prospectively recorded patients' compliance with charcoal. The superactivated

- 100 charcoal was prepared by suspending 50g of charcoal in approximately 300 ml of water and shaking vigorously for 1 minute. It was then administered by study doctors who encouraged the patients to ingest as much of the charcoal 105 as possible. Patients were not pre-medicated with anti-
- emetic drugs unless they complained of nausea or were vomiting.

After administering the charcoal, doctors filled out a questionnaire that recorded their percent estimate of the quantity

- of charcoal ingested by the patient by comparing the amount 110 left in the container at the end to what was present in the beginning. Estimates were made to the nearest 25%. They also noted how much the patient vomited within 30 min, and how much persuasion was required for these patient to
- drink each dose of charcoal (semi-quantitated as none, little 115 [<5 minutes], or lots [>5 minutes]. Use of metoclopramide or NG tube was recorded.

Statistical analysis

Descriptive data analysis was performed in SAS. Characteristics of interest were summarized using percentages and mean 120percentages. To obtain objective comparisons between SDAC and the first dose of MDAC, a proportion univariate test based on the binomial approximation to the normal was used. The sample sizes in this trial were sufficient for this test to be valid. However, when comparing the different doses of 125 the MDAC group neither this test nor the standard ANOVA could be used, as the data were repeated measurements on the same patients. To compare the first dose with the sixth dose, with respect to mean percentage vomited and mean percentage retained, the paired two sample normal test was used. As 130 the sample size was large, the approximation of normality was assumed to hold. In order to compare the percentage of patients requiring a lot of persuasion between doses 1 and 6, a McNemar's test for paired binomial variables was used.

Results

Of the 1,649 patients recruited to the RCT during the study period, 546 were randomized to receive no charcoal and are not further discussed. 559 patients were randomized to SDAC and 544 to MDAC. A questionnaire was filled in correctly for 1,071 patients (97%; 538 SDAC; 533 MDAC).

Eighty-eight patients (13 SDAC, 75 MDAC) are excluded from the analysis because they were not able to complete their course of charcoal: 29 were transferred to another hospital for specialized management, four were transferred to an intensive care unit in which charcoal was not given, seven 145 died, 30 were discharged early by ward staff or left against medical advice, 15 were judged to be too high risk of aspiration to receive charcoal, and three required oral antihypertensive therapy. The imbalance in numbers excluded from the two groups is because patients receiving MDAC had 150 to take more doses over a longer period, and had a greater opportunity to not complete their course.

Administration of charcoal by NG tube

Ninety-eight patients (9.2%; 48 SDAC; 50 MDAC) received their first dose of charcoal by NG tube. These patients took a 155 mean of 85% (95% C.I. 84-87%) of their charcoal; 15 vomited back charcoal soon after ingestion.

Eleven MDAC patients (22%) required only the first dose by NG tube. Of the remaining 39 patients, 10, 9, 7, 2, and 11 required NG tubes to receive the first 2, 3, 4, 5, and 6 doses of 160 charcoal. The subsequent doses were offered orally. The 11 patients requiring an NG tube for all six doses received an estimated mean 92%, 88%, 85%, 88%, 79%, and 88%, respectively, of the six doses of their charcoal. Although these patients vomited around 15% of their first two doses, none vomited any 165 of the last three doses. The estimated dose that remained in the stomach of these patients did not change appreciably across the



135

six doses: 77% (57–97%), 73% (54–93%), 84% (73–94%), 88% (84–92%), 79% (63–95%), and 88% (84–92%).

170 Oral compliance with the first dose of charcoal

885 patients received the first dose of charcoal by mouth (477 SDAC, 408 MDAC). Sixteen patients (1.8%) refused to drink any of the activated charcoal (Fig. 1). Overall, these patients took a mean estimated amount of 83% (82–84%). 239

175 patients (27%) vomited back some charcoal, reducing the mean estimated amount of charcoal that stayed in the GI tract by 8% to 75% (74–77%; Fig. 2).

There was no difference in mean amount retained between the first dose of SDAC and the first dose of MDAC (75% versus 72%, P > 0.05). Interestingly, however, more patients

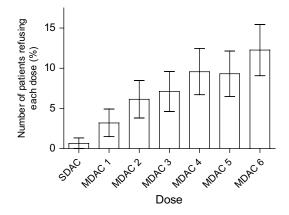


Fig. 1. Percent of patients completely refusing each individual dose with confidence limits. The data is not cumulative—one patient for example refused his first two doses but then ingested the next four doses. 477 patients were offered a single dose of charcoal; 408 were offered all six doses of MDAC.

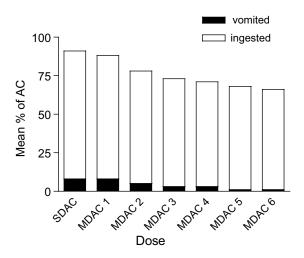


Fig. 2. Estimated mean percent of each dose of activated charcoal ingested and percent vomited soon after (477 SDAC patients, 408 MDAC patients).

refused the first dose of MDAC than refused the SDAC: 3.2% versus 0.6% (P = 0.0045).

There was little difference in the incidence of vomiting charcoal between patients who had previously received a gastric emptying procedure (forced emesis or gastric lavage) at a 185 peripheral hospital (114/459, 24% [21–29%]), and those who had not received such a procedure (125/426, 29% [25–33%]).

304 patients received metoclopramide before the first dose of charcoal. 102/304 (33%, 29–39%) of these patients vomited charcoal, compared to 137/581 (23%, 21–28%) of 190 patients not receiving metoclopramide.

Compliance with multiple doses of charcoal

408 patients took MDAC by mouth. Six refused to take any doses, 13 refused to take the first dose, and 50 (12.3%) refused the sixth dose. Figure 1 shows the percentage of 195 patients who refused each dose with 95% confidence limits.

The mean estimated amount of charcoal that was ingested after the first dose fell to 73%, 70%, 68%, 67%, and 66% for the second, third, fourth, fifth, and sixth doses, respectively (Fig. 2). The estimated mean amount of charcoal vomited 200 back up in these groups was 5% (3–6%), 3% (2–4%), 3% (2–4%), 1% (1–2%), and 1% (1–2%), respectively. The amount of the sixth dose that was vomited was significantly less than that of the first dose (1% versus 8%, P < 0.001).

The estimated mean amount of charcoal retained was calculated by deducting the amount of charcoal vomited from the amount ingested. The estimated mean percentage amount of charcoal retained for the six MDAC doses was 72% (70–75%), 68% (66–71%), 67% (65–70%), 65% (63–68%), 65% (63–68%), and 64% (61–67%), respectively. The quan-210 tity retained of the sixth dose was significantly less than that of the first dose (64% versus 72%, P < 0.001).

Level of persuasion required for charcoal compliance

The first dose of activated charcoal (including patients receiving SDAC) required relatively little persuasion: 40% required 215 no persuasion, 38% required a little, and 22% required a lot. The amount of effort put in to persuade a patient to ingest charcoal increased steadily thereafter—by the sixth dose, 38% of patients required a lot of persuasion (Fig. 3). The percentage of patients requiring a lot of persuasion increased for each MDAC 220 dose: 22% (18–26%), 29% (25–33%), 30% (25–35%), 36% (31–41%), 36% (31–41%), and 38% (33–43%), from the first to the sixth dose, respectively. The number of patients requiring a lot of persuasion for the sixth dose was significantly more than for the first dose (38% versus 22%, P = 0.001). 225

Discussion

We found that compliance with a single 50g dose of activated charcoal in Sri Lankan self-poisoned patients was good, with

3 1

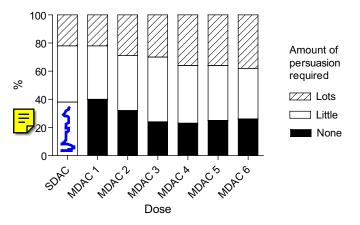


Fig. 3. Degree of persuasion used for each dose of activated charcoal.

83% of offered charcoal ingested and few refusing their first dose. This level of compliance was not easily achieved, how-230 ever, since some persuasion was required in many patients. The level of persuasion increased with further doses until 38% of patients taking a sixth dose required a lot of persuasion and 12.3% refused outright. It seems likely that patient compliance will continue to drop with regimens of more than 235

six doses.

More patients randomized to receive MDAC refused their first dose than patients randomized to receive SDAC. This suggests that knowing about future multiple doses of charcoal affects the willingness of patients to take even the first dose.

- 240 Patients vomited less with later doses of charcoal. This is likely to be due in part to the emetogenic effects of the locally common poisons (yellow oleander [Thevetia peruviana] seeds and pesticides) being more intense early on during the
- 245 hospital admission. The prophylactic use of metoclopramide in nauseated patients did not reduce the degree of vomiting compared to that of non-nauseated patients. However, the systematic bias between the two groups means that it is not possible to determine the usefulness of metoclopramide.
- Many patients transferred after forced emesis in the periph-250 eral hospital present with a fluid-filled stomach, because ipecac is not used in Sri Lanka. We hypothesized that such a situation would increase the risk of vomiting. However, there was little difference in the incidence of vomiting between those who received prior gastric emptying and those who did not. 255

The study is limited by our ability to only semi-quantify the amount of charcoal ingested and vomited by each patient. We would ideally have liked to put a marker substance into the charcoal that could later be measured quanti-260 tatively in the blood. Unfortunately, we were not able to identify a substance that was safe and easily measured at low concentrations but that would not bind to activated charcoal in the stomach. However, despite the difficulty of estimating the amount of charcoal ingested or vomited, the results obtained were consistent with tight confidence intervals and 265 probably supply a reasonable estimate of compliance.

Neither study doctors nor the majority of patients enjoyed the administration of charcoal. It took a great deal of effort and time and, sometimes, involved study doctors practically pleading with patients. Since the effectiveness of activated 270 charcoal is still unknown (3,5,6), we were not prepared to administer activated charcoal to unwilling patients by restraining them and using a NG tube. Analysis of the RCT results is required to determine whether the effort of giving and receiving activated charcoal is clinically worthwhile. 275

Acknowledgements

We thank the members of the Ox-Col Collaboration Poisoning Team for their work on the RCT, the medical and nursing staff of the study hospitals for their support, and Andrew Dawson and the journal reviewers for critical review. ME is a 280 Wellcome Trust Career Development Fellow, funded by grant GR063560MA from the Wellcome Tropical Interest Group. The South Asian Clinical Toxicology Research Collaboration is funded by a Wellcome Trust/National Health and Medical Research Council International Collaborative 285 Research Grant GR071669MA.

References

- 1. Eddleston M. Patterns and problems of deliberate self-poisoning in the developing world. Q J Med 2000; 93:715-731.
- 2. Eddleston M, Phillips MR. Self poisoning with pesticides. BMJ 2004; 290 328:42-44.
- 3. Chyka PA, Seger D, Krenzelok EP, Vale JA. American Academy of Clinical Toxicology and European Association of Poison Centres and Clinical Toxicologists. Position paper: single-dose activated charcoal. J 295 Toxicol Clin Toxicol 2005; 43:61-87.
- 4. de Silva HA, Fonseka MMD, Pathmeswaran A, Alahokone DGS, Ratnatilake GA, Gunatilake SB, Ranasinha CD, Lalloo DG, Aronson JK, de Silva HJ. Multiple-dose activated charcoal for treatment of yellow oleander poisoning: a single-blind, randomised, placebo-controlled trial. 300 Lancet 2003; 361:1935-1938.
- 5. American Academy of Clinical Toxicology and European Association of Poison Centres and Clinical Toxicologists. Position statement and practice guidelines on the use of multi-dose activated charcoal in the treatment of acute poisoning. J Toxicol Clin Toxicol 1999; 37:731-751.
- 6. Vale JA, Proudfoot AT. How useful is activated charcoal? BMJ 1993; 305 306:78-79.